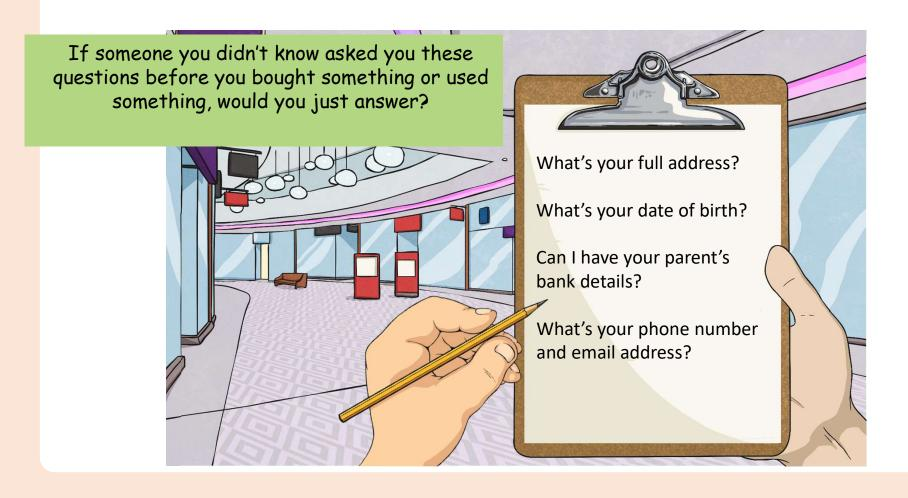
20/01/21

T: Can I identify secure websites?

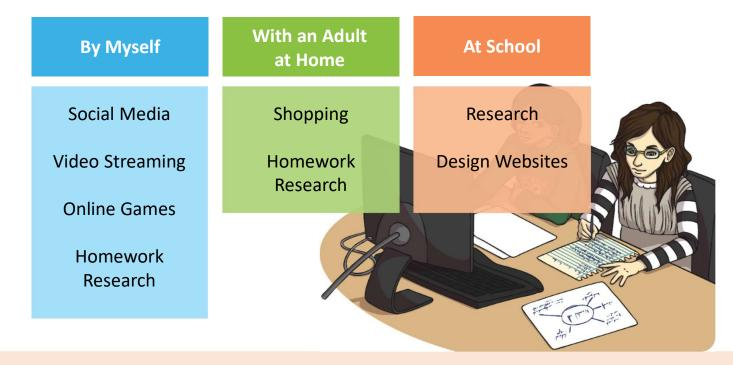
Tell Me About Yourself



What Do You Do Online?

In a group, brainstorm the different types of websites you access. Put them under these headings:

Some websites might fit under more than one category.



What Are You Telling People Online?

Think about the websites you have just listed. What kind of information do you give to them when you sign up or need to access them?

Social Media? Full Name?

Address?

Online Shopping? Birthday?

An adult's bank details?

Gaming? School?

Email address?

Research? Phone Number?

How do you know the site you are putting your details into is safe, even if you're with an adult?

What could happen if you gave those details to an unsecure or even *fraudulent* website?

If a site is **secure** it means that any information you put into it is safe: it can't be seen by anyone else.

There are some simple clues you can look for to tell you a website is safe:





There are also many logos used to show that a site is secure, ask an adult if you're not sure which logos are real.





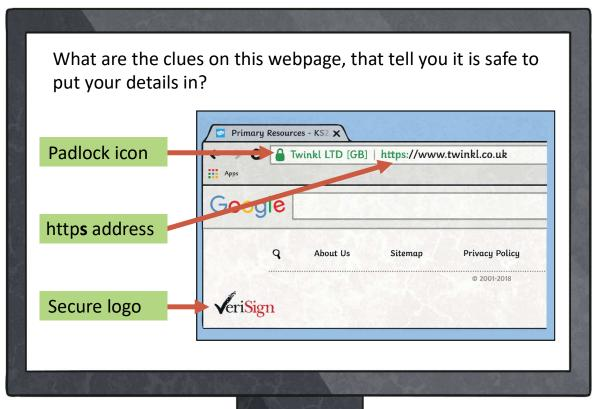


But remember, anyone can copy and paste a logo to make it look like the real thing!

Lots of websites will have a **privacy policy.**You will usually find these at the bottom of a website, they are legal documents which tell you exactly how your information is used.



If you are ever worried about that a site might not be secure, an adult could help you find out by looking at this document.



TASK

Using the information on the slides above, create your own poster, PowerPoint or leaflet all about how to identify a secure website and why it is important to check before putting in private information.